

# Build Your Own Green Fair 28 March 2012





# Agenda



**Employee Fairs** 

Goals

**Format** 

Motivation

Vendors



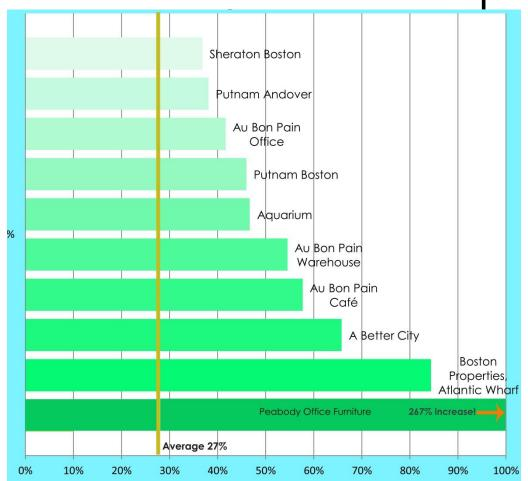
# Challenge Awards

#### **Greatest Energy Reduction**

(kWh/square foot)	
TRO JIB –	23%
John Hancock – 197 Clarendon	20%
ERG Boston	20%
Tsoi / Kobus	18%
Au Bon Pain Children's Museum Café	15%
A Better City	14%
Nutter	12%
Au Bon Pain – Warehouse	11%
Boston Properties – 111 Huntington	10%
Peabody Office	9%



# Challenge Awards Most Improved



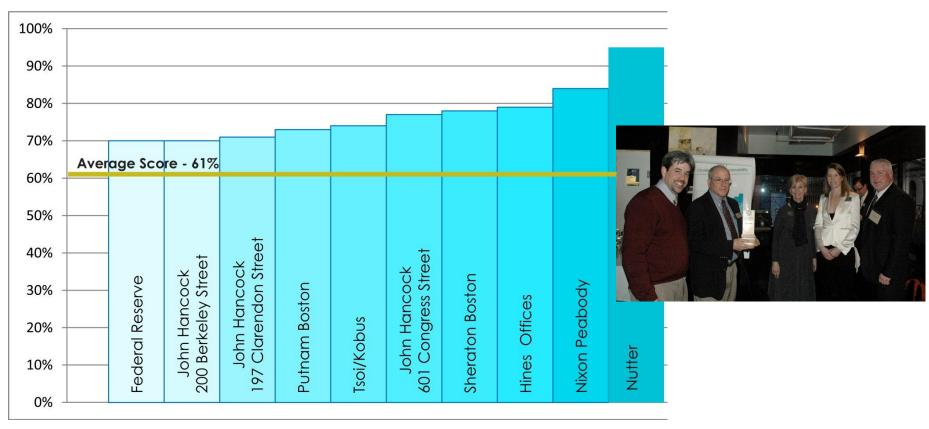




Action Plan



# Challenge Awards Highest Score



Action Plan



# Challenge Awards Peer Award – Jim Green



Action Plan



## 370 items done – Top Five

#### **Tenants**

Audit
Employee Pledge
Energy Management Plan
Buy Local Policy
Coordinate Sustainability Efforts
with Property Manager

#### **Buildings**

Green Awareness Day

Green Team

Audit

Motion Sensor

Composting

Action Plan



# **Energy Reduction**


- 8,500,000 kWh reduced
- \$425,000 estimated savings
  - •730 homes per year







#### **Electricity Reduction (kWh)**



Action Plan



#### Water Reduction

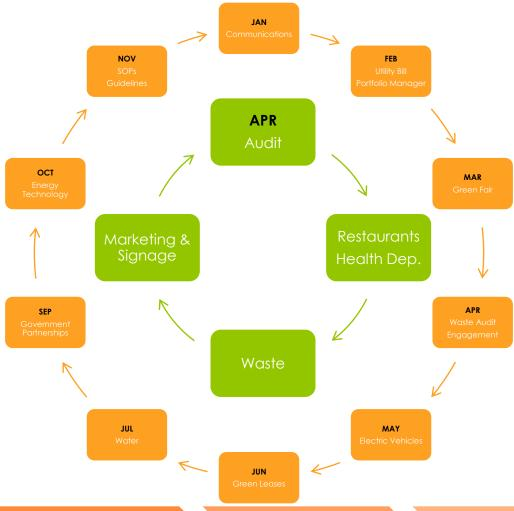
- 2100 Olympic Pools
  - 11 million gallons







# Monthly Meetings



Action Plan



## Special Events



Action Plan



## Action Plan

### Earth Hour

#### City of Boston



Action Plan

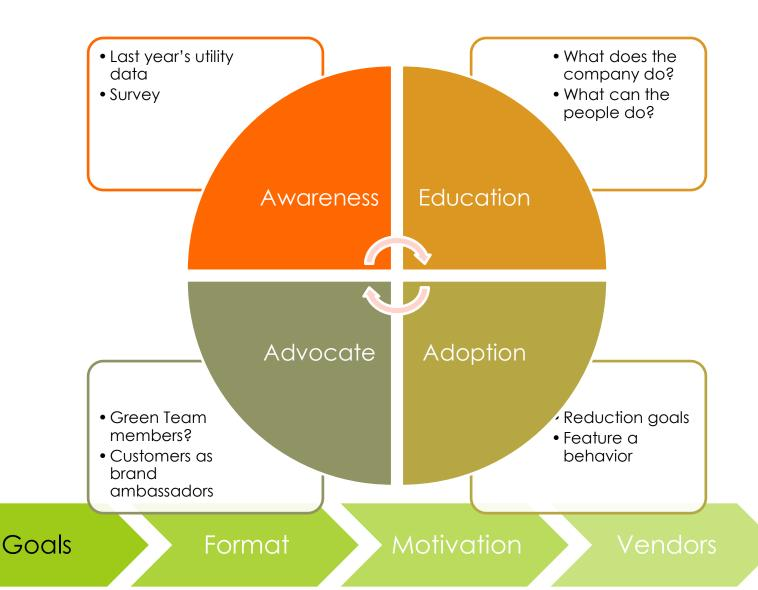


### Green Events

Toolkit Page



## **Event Goals**



### **Event Format**

- Office
- Building
- Customers



### Office Format

- Outdoor Activity
- Innovation Expo
- Pecha Kucha –
  department
  presentation or
  people's home









# **Building Format**

- Building benefits
- Building data





### Customer Format

- Appreciation Event
- New green product or service





# How do you get people to attend?

- Name
- Food
- Executive Invitation / Participation
- Engaging Speaker
- Raffle / giveaways
- Contribution or recognition



#### Event Vendor Fair

















BLUE RESERVE



