

## The Outlook for the Massachusetts Economy

Michael D. Goodman, Ph.D. Executive Director, the Public Policy Center Associate Professor of Public Policy University of Massachusetts Dartmouth Co-Editor, *Mass*Benchmarks

> http://www.umassd.edu/ppc Twitter: @Mike\_Goodman

> > June 18, 2015



# On the one hand...



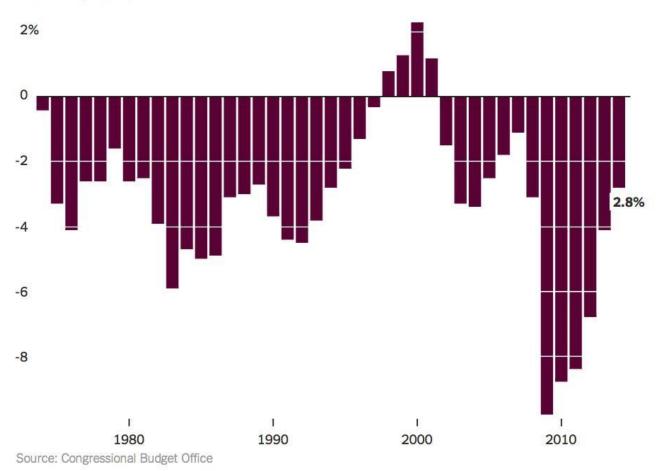
Dartmouth University of MASSACHUSETTS DARTMOUTH

## The federal budget deficit is back to normal

### A Declining Deficit

UMass

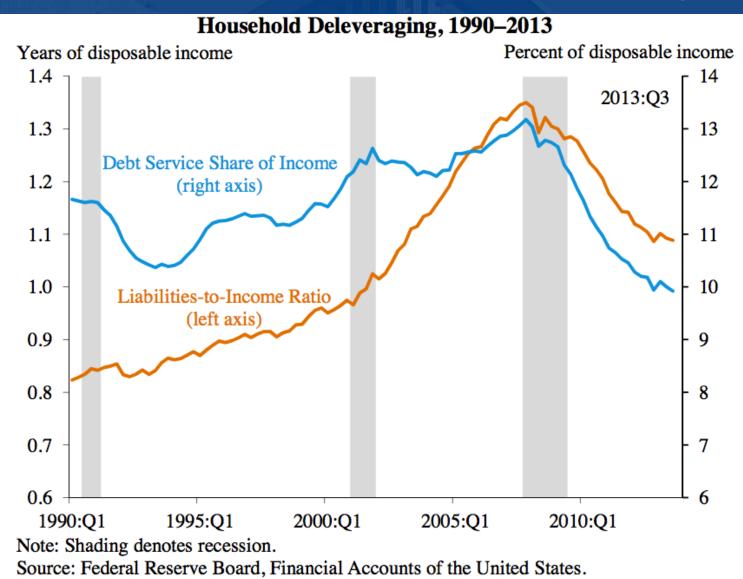
In the just-concluded fiscal year, the budget deficit has sharply declined to 2.8 percent of G.D.P. The average budget deficit from 1974 to 2014 was 3.1 percent.



Dartmouth UNIVERSITY OF MASSACHUSETTS DARTMOUTH

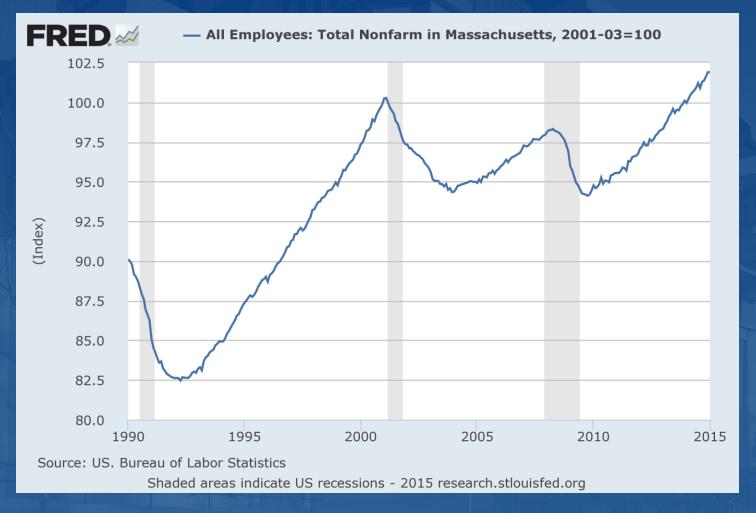
UMass

### Consumer balance sheets are much improved



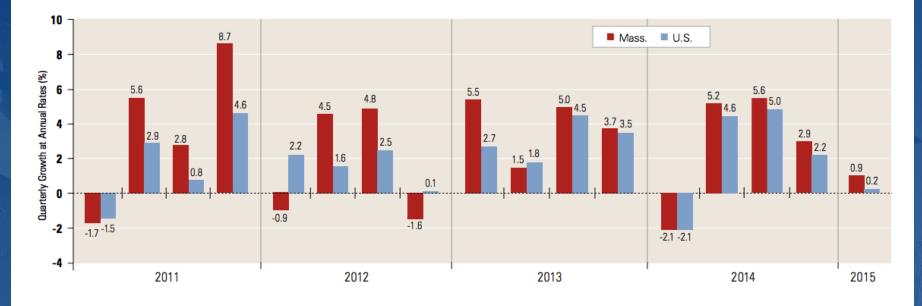
UMass | Dartmouth University of MASSACHUSETTS DARTMOUTH

## Last year Massachusetts finally recovered the jobs lost in the Great Recession AND the Dot-com bubble



# The state economy has performed relatively well in recent years

#### Figure 1. Growth in Real Product, Massachusetts and U.S.



Source: U.S. data from the U.S. Bureau of Economic Analysis (BEA); Massachusetts data from MassBenchmarks; Calculations by Alan Clayton Matthews



While the negative impact of record snowfall this Winter is very real, it will not be enough to derail the Commonwealth's economic expansion in 2015





# But, the rising tide is still not lifting all boats

In April the state unemployment rate was 4.7 percent. But, in 2014, the annual average unemployment rate was:

•13.5 percent for workers under 25 years old (down from 15.8 percent in 2013).

•14.1 percent for those with less than a high school education (down from 20.1 percent in 2013).

•The state's "U6" unemployment rate -- which includes the marginally attached and those working part-time for economic reasons -- was 11.5 percent (down from 13.2 percent in 2013).

Sources: Bureau of Labor Statistics; Current Population Survey

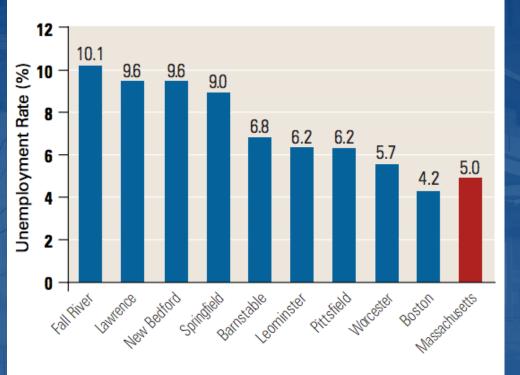
Dartmouth UNIVERSITY OF MASSACHUSETTS DARTMOUTH

UMass

# Greater Boston has been leading a regionally imbalanced state recovery and expansion...

### Figure 3. Unemployment Rate by City March 2015

Not seasonally adjusted



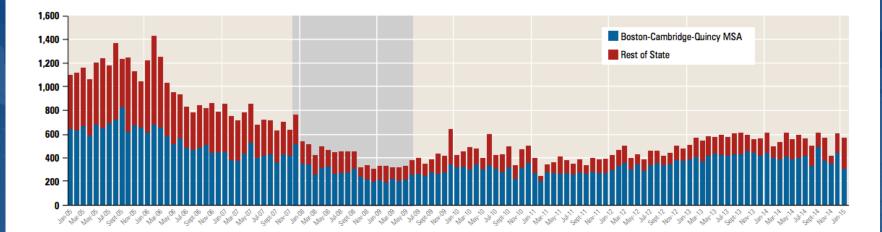
Source: Massachusetts Labor and Workforce Development, Labor Market Information, Local Area Unemployment Statistics Dartmouth UNIVERSITY OF MASSACHUSETTS DARTMOUTH

UMass

# ...and capturing an increasing share of real estate development activity

#### Figure 5. Housing Starts for Single-Unit Structures Boston MSA and Rest of Massachusetts January 2005 – January 2015

Seasonally adjusted



Source: Federal Reserve Bank of St. Louis - Federal Reserve Economic Data (FRED); Recession dates were obtained from the National Bureau of Economic Research (NBER); shaded areas indicate periods of recession.

# The near-term economic outlook is for continued growth but demographic challenges loom

- At current pace, an aging population will halt our labor force growth by the end of 2018.
- Better alignment of our K-12/Voke and community college systems with employer needs is needed
- Our major competitive advantage remains the education, skills, and "yankee ingenuity" of our residents.



Source: New England Economic Partnership (NEEP)

UMass | Dartmouth University of MASSACHUSETTS DARTMOUTH

## Inadequate Transportation Infrastructure represents a major long term threat to our economic growth





## For more information:

The Public Policy Center at UMass Dartmouth: umassd.edu/ppc

MassBenchmarks, the Journal of the MA Economy: massbenchmarks.org

Twitter: @Mike\_Goodman @PublicPolicyCtr